

# SRX8185 18" Passive Subwoofer System

### **Key Features:**

- Premium JBL Transducer with extremely high power handling
- Rugged, versatile enclosures
- ▶ Full Integration into Audio Architect
- Maximum SPL Output: 135dB
- System Type: Passive 18", subwoofer
- ▶ Frequency Range (-10dB): 28Hz 150Hz
- ▶ Frequency Response (- 3dB): 45Hz -150Hz
- JBL Professional Tunings available for Crown I-Tech HD
- Accepts JBL WK-45 Caster Kit
- ▶ M20 Threaded Pole Cup
- Indexing feet for stacking and cardioid deployment
- ► Lightweight poplar plywood cabinets made structurally sound with tongue and groove joints and protected by JBL's tour proven DuraFlex<sup>™</sup> finish

### **Applications:**

tour use.

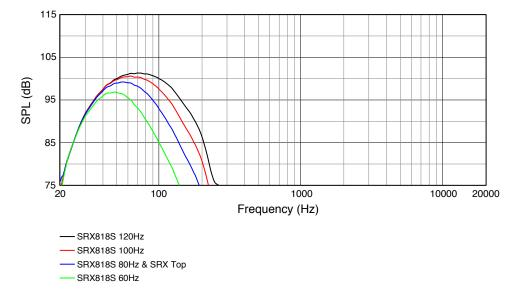
- The SRX818S is a passive portable subwoofer in the SRX800 series from JBL Professional. It has been designed to deliver class leading performance in a variety of applications including small and medium sized installations and tours. When used in conjunction with the SRX800 full range systems and other SRX800 subs, SRX818S in an integral part of a high performance, fully configurable loudspeaker system.
- With and M20 pole cup and indexed feet, the SRX818S can be configured for a variety of applications, including being stacked in a cardioid configuration for large shows on stage.
- For incredible extended low frequency response, the SRX818S uses an 18-inch woofer with JBL's patented Differential Drive Technology for reduced weight while maximizing power amp efficiency. 3" voice coils and dual ferrite drivers deliver exceptionally low distortion and extended low frequency response.
- ▶ The SRX818S is supported with tunings for Crown I-Tech HD amplifiers, which can be controlled as part of a comprehensive system with Harman Audio Architect.
- With best in class 18mm wooden enclosures , 14 gauge steel grilles, and JBL's Patented DuraFlex finish, SRX800 speakers are built to last and withstand a lifetime of hard



### Specifications:

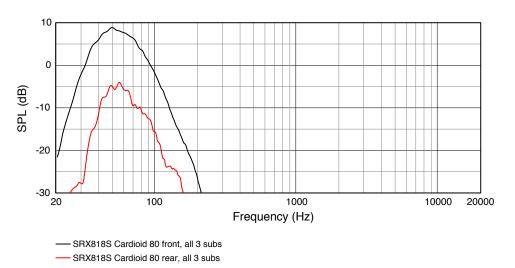
System:

ojsteini	
System Type:	Passive 18", subwoofer system
Maximum SPL Output:	135 dB
Frequency Range (-10 dB):	28Hz - 150Hz
Frequency Response (-3 dB):	45Hz - 150Hz
Power:	
System Power Rating:	2400W Peak, 1200W Program, 600W Continuous
Nominal Impedance:	8 Ohm
Connectors:	NL4 Input, NL4 Loop-thru (+/-1 or +/-2 Selectable)
Operational Modes:	Passive
Speaker:	
LF Driver:	2279H
Crossover Frequency:	80hz
Enclosure:	
Material:	18mm plywood
Suspension/Mounting:	M20 Threaded Pole Mount
Handles:	4
Finish:	Obsidian Duraflex™ finish
Grille:	Powder coated, Onsidian, 14-gauge perforated steel with acoustically transparent black cloth backing
Dimensions (L x W x H):	26.89" x 26.92" x 22.62" (683mm x 684mm x 575mm)
Weight:	78.0 lbs (35.4 kg)



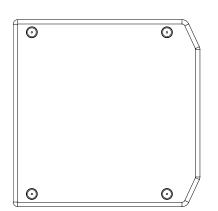
## Frequency Response (Main Tuning)

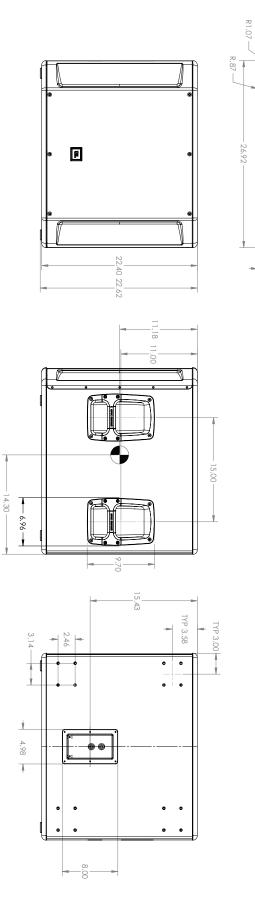
### Frequency Response (80Hz)





#### **Dimensions**:







25.04°

JBL Professional 8500 Balboa Boulevard, P.O. Box 2200 Northridge, California 91329 U.S.A. © Copyright 2015 JBL Professional www.jblpro.com

 $\bigcirc$ 

 $\leftarrow$ 

26.89

23.28 -

SRX818S 11/19